

F.i. Air Bricks; For Suspended Concrete Floors, sub-floor void ventilation should be provided to whichever gives the greater opening area; 1500mm² per metre run of external wall or 500mm² per m² of floor area.


Beam and block to be to specialist design.

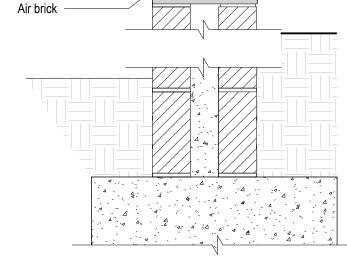
A.vi. Foundations; Foundation Depths to be Approved by LABC Inspector

C.i. DPC; Minimum of 150mm Above Adjacent Ground Levels

G.i. Cold Water Supply; Pipework brought up in Kitchen to stop cock under sink, with pipework in floor void insulated. All walls passing over service and drainage pipework to be supported by concrete lintels or similar approved support to walls, with sufficient gap allowed around services and drainage pipework to prevent damage due to intial settlement of the structure. Inner and outer faces of cavity walls to be masked and sealed either side of services and drainage pipework.

C.ii. DPM; Taken across entire floor and lapped to cavity tray / DPC at building perimeter. Minimum overlap of 150mm with joint taped and double sealed





 \sim

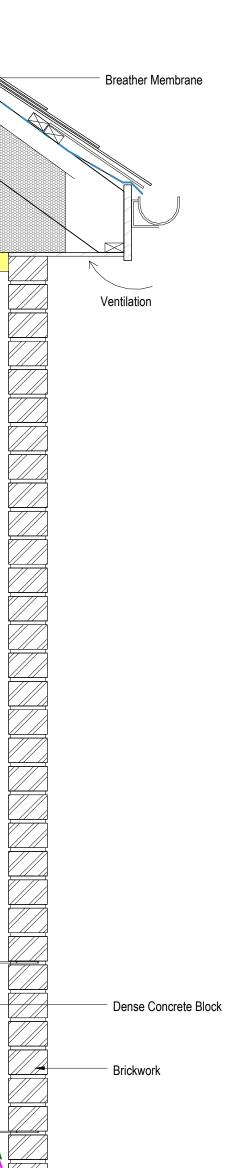
8888688888

Coursing 1 : 10

4 -

Contractor must check all dimensions on site. All plan dimensions are to structural faces unless otherwise stated. Only figured dimensions are to be worked from. Discrepancies must be reported immediately to the Architect before proceeding. Drawings supplied for purposes of obtaining planning permission must not be used for construction/tender purposes © Copyright.

Paper Size: A1



- DPC

A mende drainage and Tender Pack. Ref Description WOODWARDSMITH CHARTERED ARCHITECTS WWW.woodward-smith.co.uk Notes and Playing Field Proposed Foundations & Coursing Building Regs

F175 24 405 A