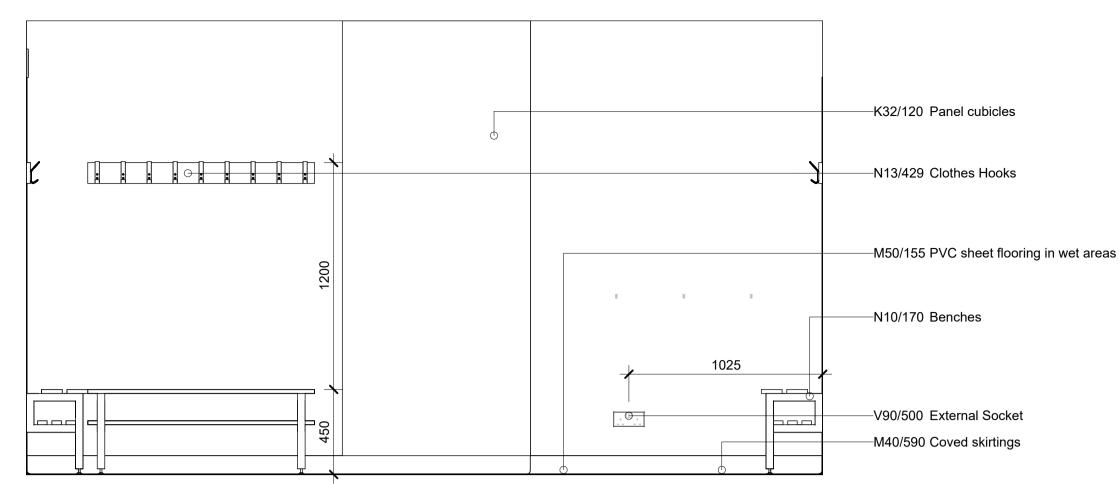
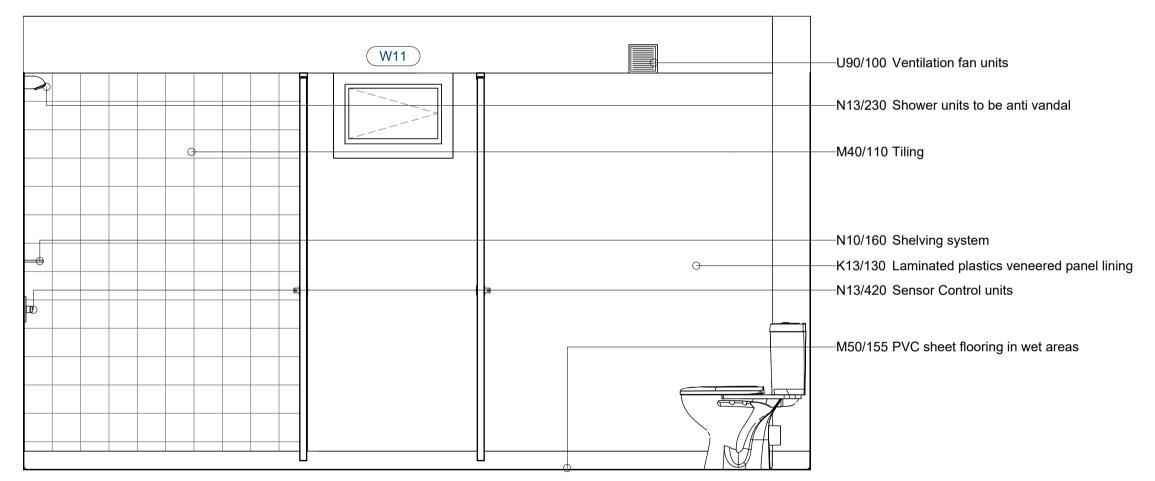


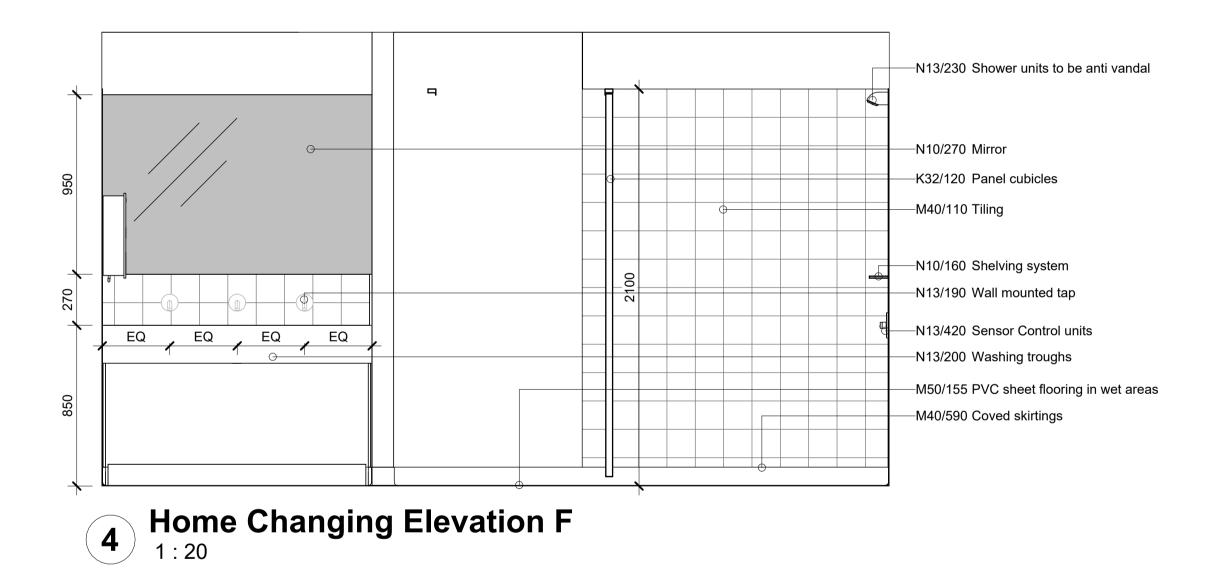
Home Changing Elevation B



Home Changing Elevation D



Home Changing Elevation E



Spaces, 4500 Parkway Solent Business Park Whitley, Fareham Hampshire PO15 7AZ T: 01329832405 e: office@axismail.co.uk w: axisarchitecture.co.uk Wickham & Knowle New Pavilion, Wickham Recreation Ground, All dimensions are to be checked on site and any discrepancies reported to the architect before work commences. Figured dimensions only are to be taken from this drawing. This drawing is to be read in conjunction with all relevant consultants and/or specialists drawings/documents and any discrepancies or variations notified to the architect before work commences. This drawing is copyright and may not be reproduced, wholly or in part, without the consent of the architect. Parish Council Fareham Rd, Wickham, PO17 5BY Home Changing & Showers Internal Elevations Drawing No: 24-050 -331 Scale @ A1 1 : 20 Drawn by : MC Revision: 16/04/25 GB A Title Block Updated TENDER ISSUE Date : © : 28/02/2025 Checked by : GB Date Initial